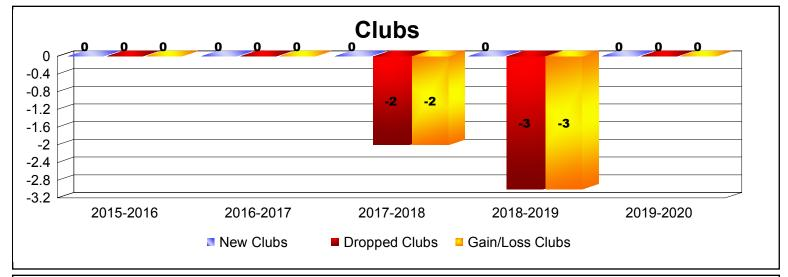
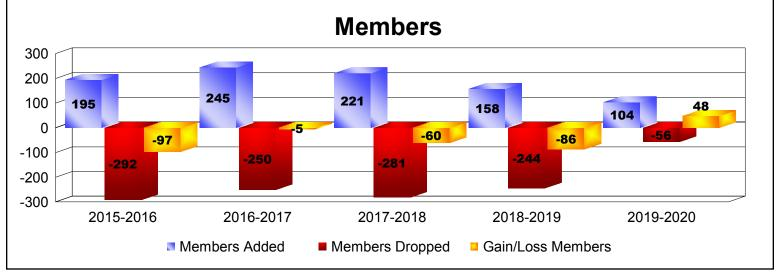
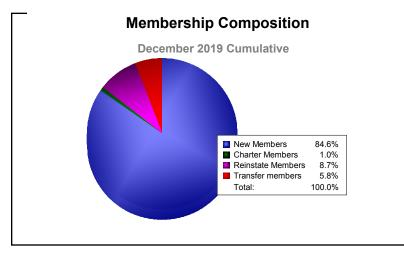
District 21 B

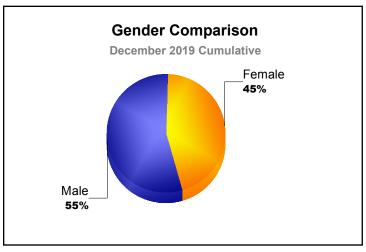
As of December 2019 Cumulative

Year	New Clubs	Dropped Clubs	Gain/ Loss Clubs	New Members	Charter Members	Reinstate Members	Transfer Members	Total Member Added	Total Members Dropped	Gain/ Loss Members
2015-2016	0	0	0	158	5	14	18	195	-292	-97
2016-2017	0	0	0	178	2	34	31	245	-250	-5
2017-2018	0	-2	-2	164	2	17	38	221	-281	-60
2018-2019	0	-3	-3	110	1	20	27	158	-244	-86
2019-2020	0	0	0	88	1	9	6	104	-56	48
Average	0	-1	-1	140	2	19	24	185	-225	-40









MBR0065 Page 1 of 1 1/6/2020 4:31:40AM